
Interim results

12 months of 2022





Telia Lietuva provides telecommunication, IT & TV services in Lithuania from a single point



Telia Lietuva means



Wide range of services



The most developed networks



Modern data centres



Everything from a single point



Telia Lietuva means



Customer care 24/7/365



Quality of operations' management confirmed by ISO certificates



Team of 2,000 professionals



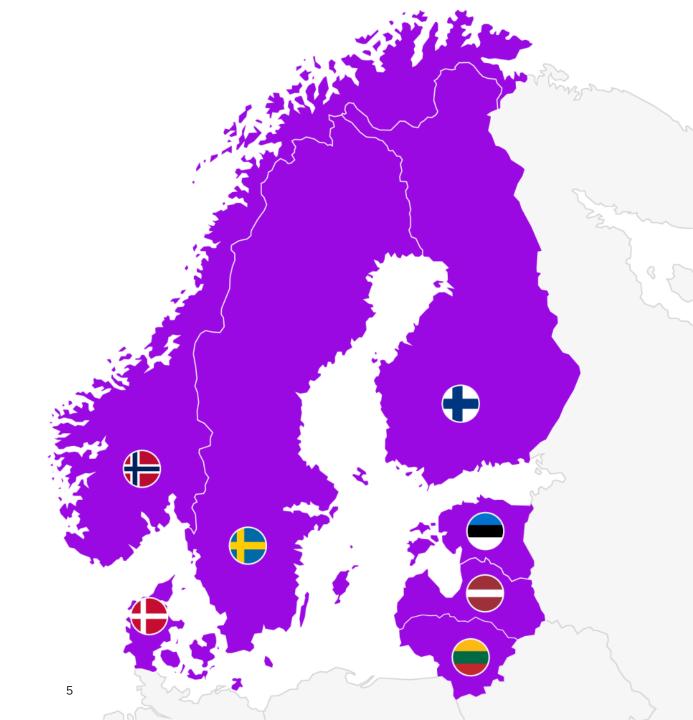
Sustainable and responsible business



We are part of international group







Our purpose




We reinvent better connected living



Our values







We dare to:

- innovate
- lead
- speak-up

We care for:

- our customers
- each other
- our world

We simplify:

- execution
- teamwork
- our operations



Telia Lietuva has an associate



VšJ Numerio Perkėlimas

 Telia Lietuva provides integrated mobile and fixed communication and IT services Numerio Perkėlimas administers the central database to ensure telephone number portability in Lithuania (Tele2 and Bitė Lietuva owns 25% each)



Highlights of Q4 2022

#1

Leading 5G deployment in Lithuania with more than 3 thousand officially by CRA measured 5G points all over the country #2

3G communication network was shut down and 3G frequencies will be used for 4G/5G and IoT development #3

The Company's international Internet connections' bandwidth expanded **up to 1 Tbps**

#4

Telia Lietuva recognized the best in serving customers by phone and at customer care centers

#5

Record high revenue for Q4 2022 with double-digit growth in revenue from IT and billed mobile services

#6

Costs were under control and despite high electricity prices resulted in **good profitability** for Q4 2022

#7

The first **shipment** of used mobile base stations' equipment and prolonged **reduced tariffs** for mobile communication with Ukraine

#8

During 2022, share price decreased by 2.7 per cent but market capitalisation remains above **EUR 1** billion



Number of customers







of **broadband Internet** connections



of **TV service** users



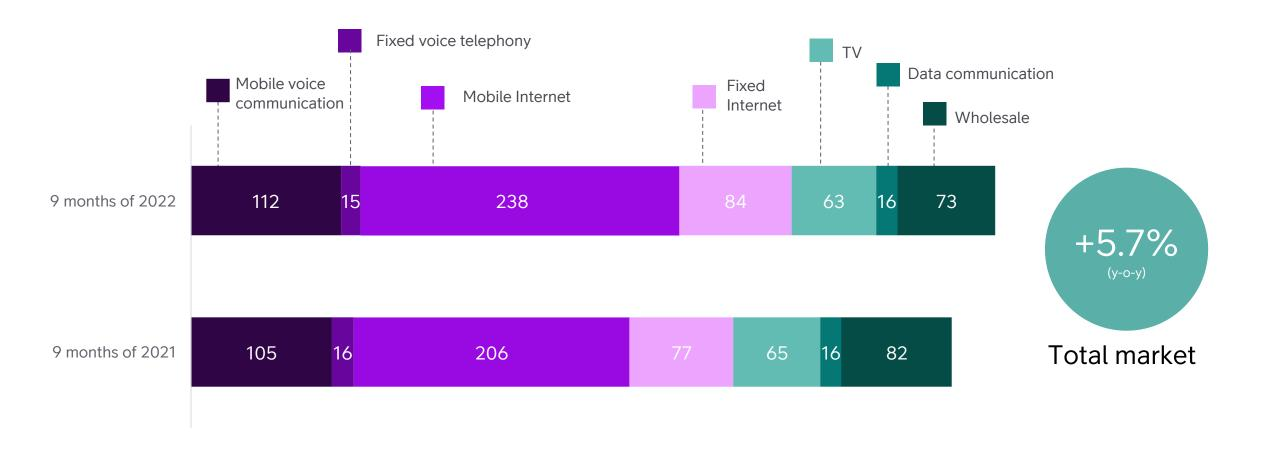
of **fixed telephone** lines in service



Telecommunications market of Lithuania

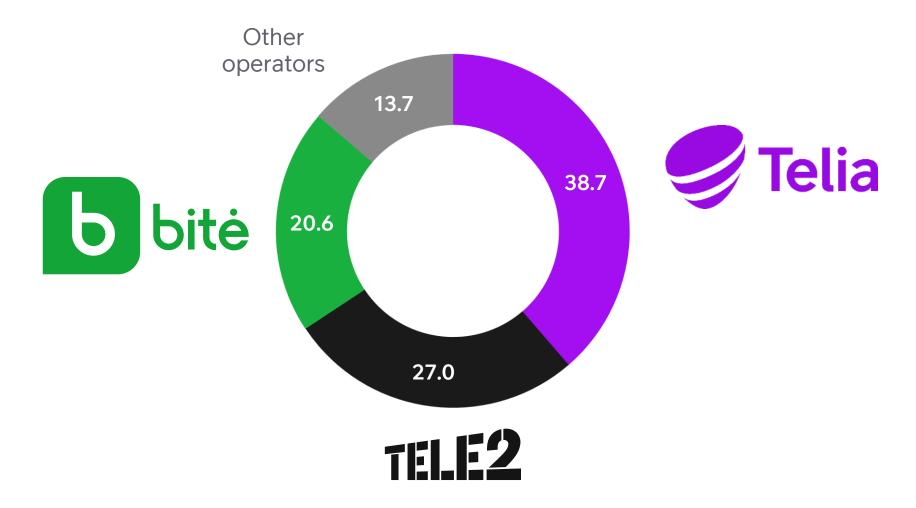


Internet drives telco market growth (mEur)



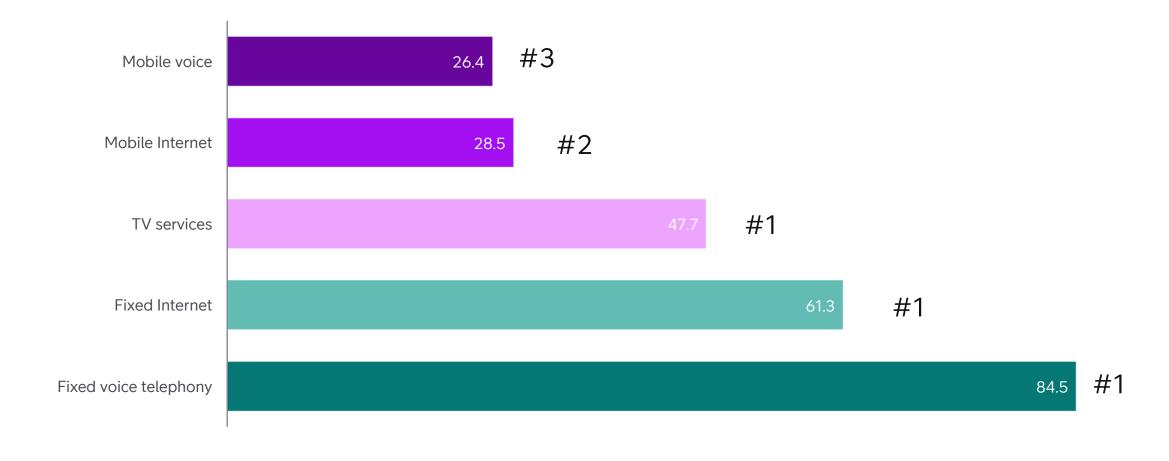


Breakdown of the telecommunications market revenue by operators for Q3 2022 (%)






Telia Lietuva market shares in terms of revenue for Q3 2022 (%)





Market: growing usage of mobile data



Increasing usage of mobile data

(uploaded / downloaded **285,908 TB** of data per quarter)



+2.5% (y-o-y)

Growing number of FTTH/B connections

(accounts for 78.8% of all fixed Internet connections)



+3.7% (y-o-y)

Growing number of **IPTV** users

(accounts for 51% of all pay-TV service users)



Market penetration



137.5

Mobile communications

(per 100 inhabitants)

subscribers



16.9

Fixed **telephony** lines

(per 100 households)



56.9



(per 100 households)



44.7

Pay-TV subscribers

(per 100 households)



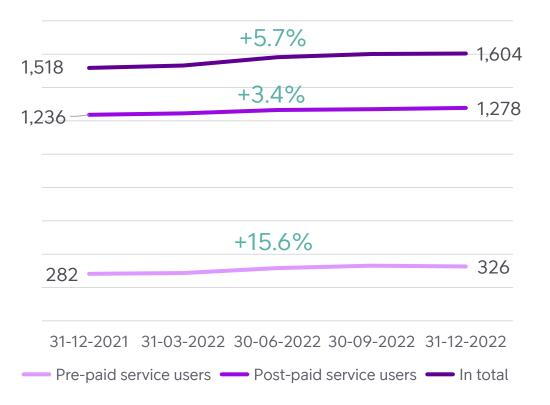


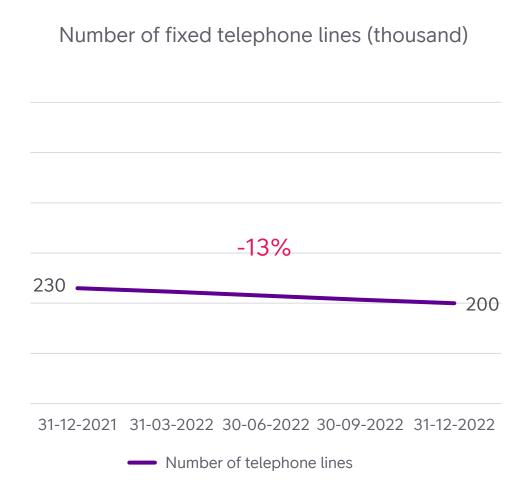
Operating and financial results



Number of mobile and fixed voice service users

Mobile communication users (thousand)





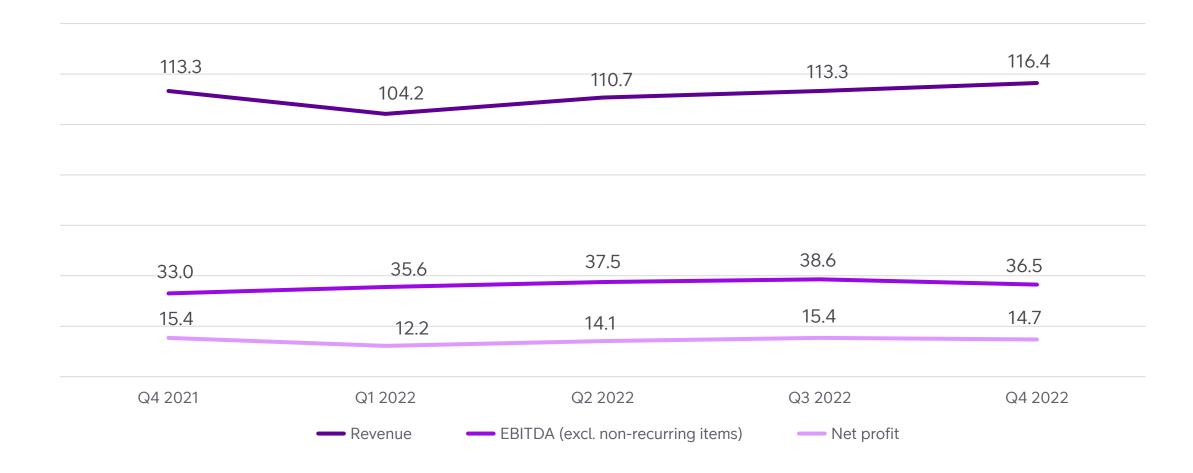


Number of IPTV and broadband Internet users

Number of TV service users (thousand) Number of broadband Internet users (thousand) +1.4% +0.8% 421 +2.6% 305 -1.7% 116 ~ 31-12-2021 31-03-2022 30-06-2022 30-09-2022 31-12-2022 31-12-2021 31-03-2022 30-06-2022 30-09-2022 31-12-2022 TV service users - DSL FTTH/B — In total

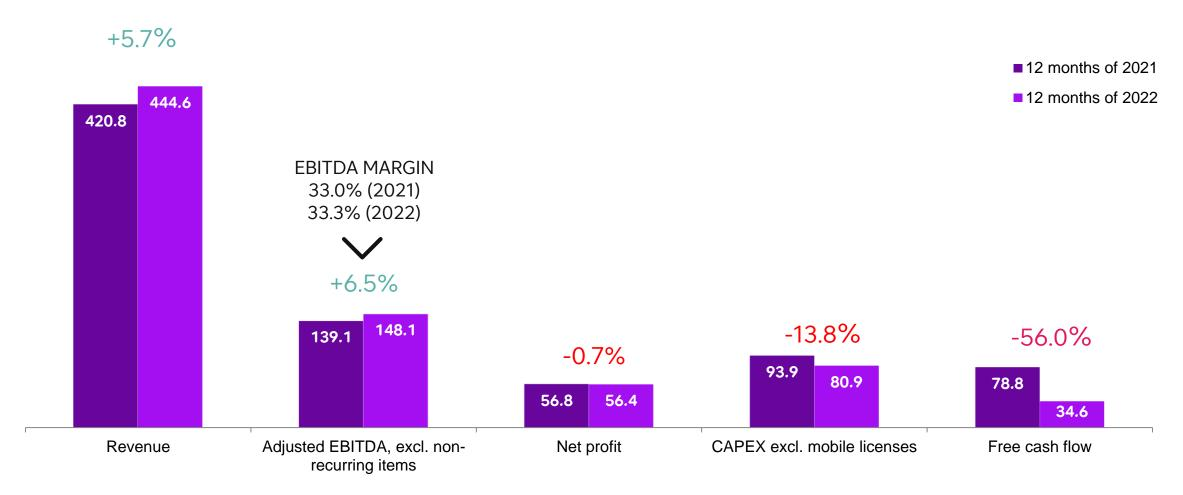


Revenue, EBITDA & Net profit (mEur)





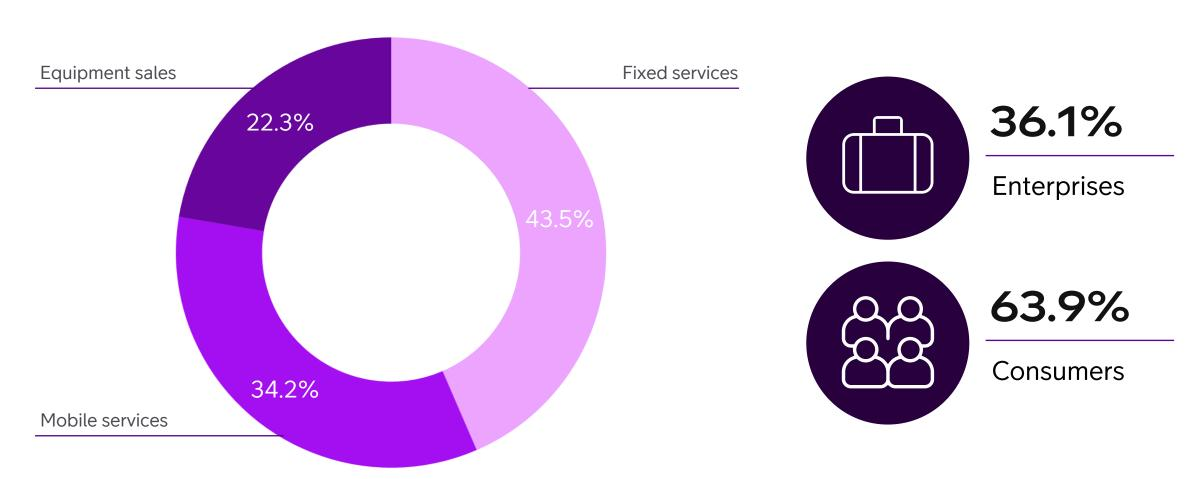
Dynamics of main financial indicators (mEur)



NOTE. Non-recurring items for 12 months of 2022 were comprised from one-off redundancy pay-outs of EUR 513 thousand (EUR 858 thousand a year ago), non-recurring other expenses of EUR 904 thousand (EUR 943 thousand) and gain of EUR 817 thousand (EUR 1.3 million) from sale of property.

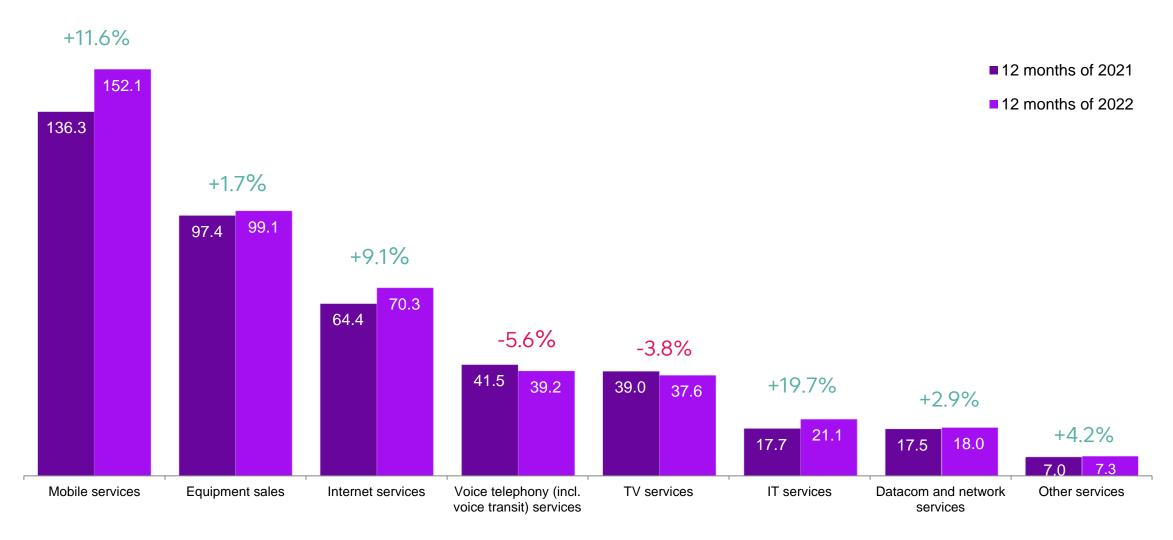


Revenue breakdown for 12 months of 2022



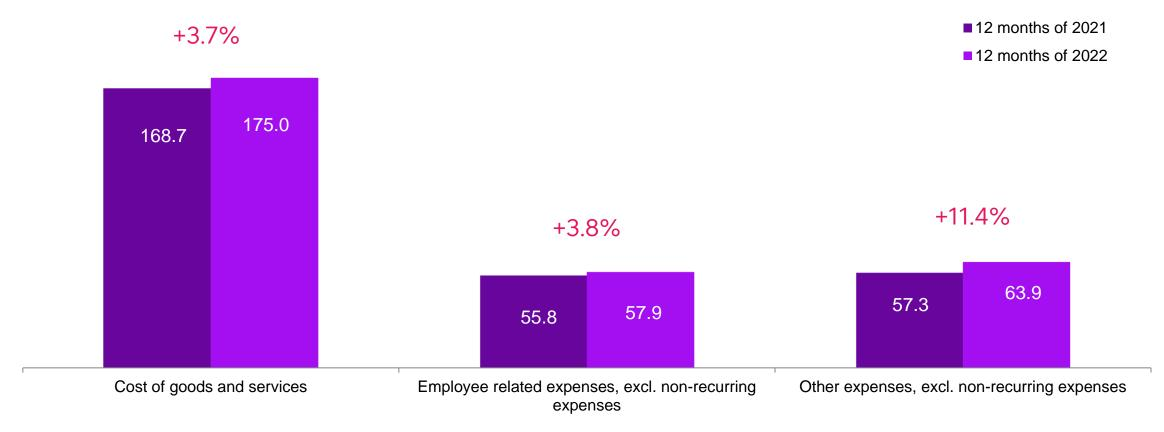


Revenue by services (mEur)





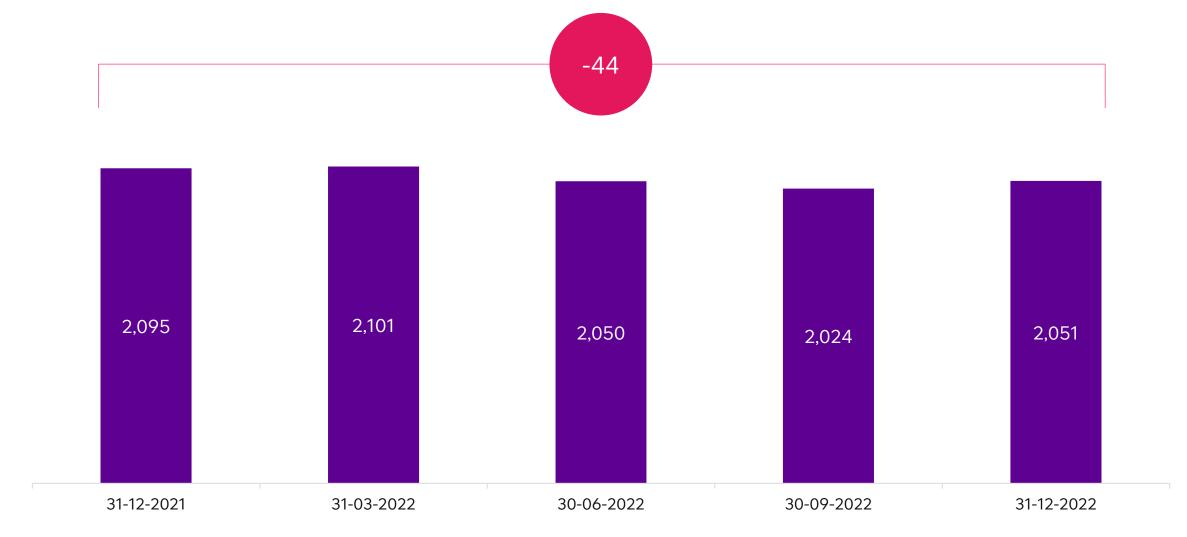
Operating expenses (mEur)



NOTE. Non-recurring items for 12 months of 2022 were comprised from one-off redundancy pay-outs of EUR 513 thousand (EUR 858 thousand a year ago), non-recurring other expenses of EUR 904 thousand (EUR 943 thousand)

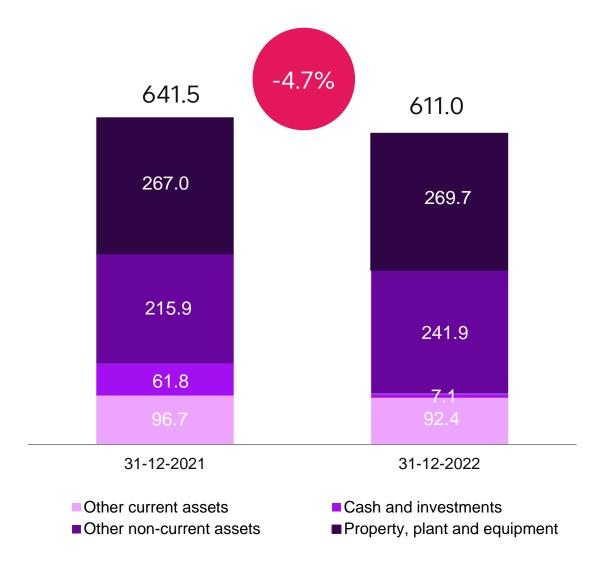


Number of employees





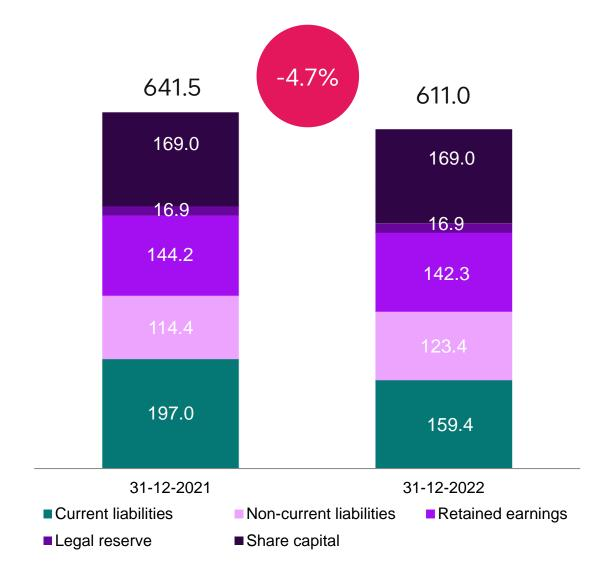
Assets (mEur)



- Non-current assets amounted to 83.7% of total assets as of 31 December 2022 (75.3% a year ago)
- Cash alone amounted to 1.2% (9.6%)
- Return on capital employed: 14% (13.4%)
- Return on average assets: 10.2% (9.9%)
- Current ratio: 62% (77.7%)



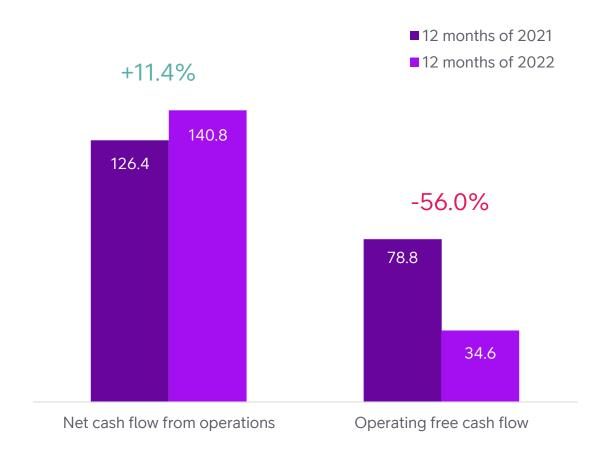
Equity and liabilities (mEur)

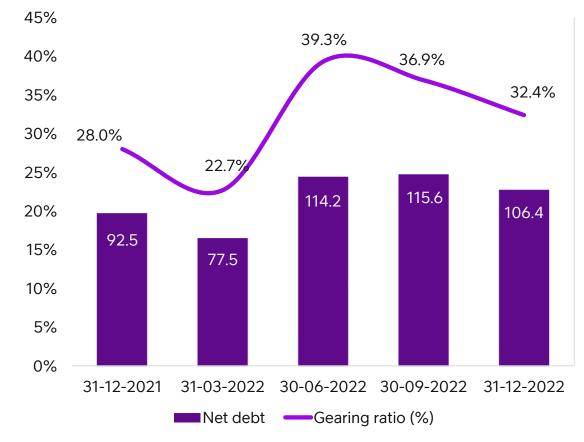


- As on 31 December 2022, shareholders' equity amounted to 53.7% of the total assets (51.5% a year ago)
- Total borrowings (31-12-2022) amounted to EUR 113.5 million: EUR 30 million – bank loan and EUR 83.5 million – vendor financing
- On 26 May 2022, the Company paid-out EUR
 58.3 million of dividends (EUR 0.10 per share)
 for the year 2021
- Debt to equity: 34.6% (46.7%)
- Return on equity: 17.6% (17.6%)
- Net debt to EBITDA: 0.72 (0.67)



Cash flow & Net debt (mEur)



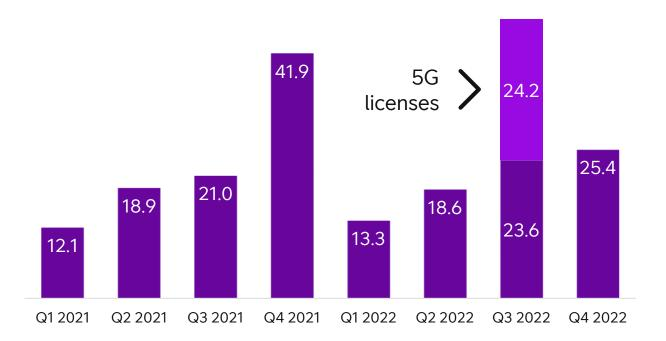


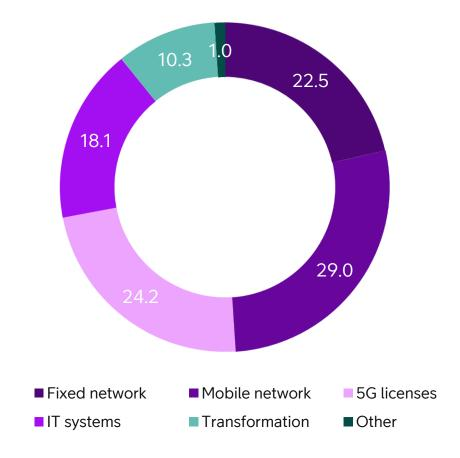


CAPEX & CAPEX breakdown for 12 month of 2022 (mEur)

Capex to Sales (12 months' rolling)

31-12-2022	31-12-2021
18.2%	22.3%



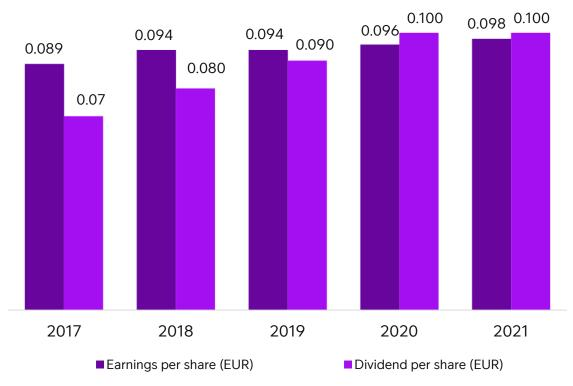




Dividends

Dividend payout ratio

2021	2020
102%	104%



NOTE. Financial data for the years 2017-2020 is consolidated, for the year 2021 – standalone

- The Company's dividend policy provides that the Company must maintain the net debt to EBITDA ratio not higher than 1.5 and to pay out up to 80% of free cash flow as dividend
- Earnings and dividends are allocated to 582,613,138 shares
- On 28 April 2022, the Annual General Meeting of shareholders approved pay-out of EUR 58.3 million (EUR 0.10 per share) of dividends for the year 2021
- As on 31 December 2022, the retained earnings amounted to EUR 142.3 million





Shares and shareholders



Shareholders

- Telia Company AB (Sweden) is the largest shareholder of Telia Lietuva, AB
- The Company's share capital consist of
 582,613,138 ordinary registered shares of
 EUR 0.29 nominal value each
- On 24 October 2014, authorized capital was reduced by EUR 56.2 million and accordingly number of voting shares was reduced from 776,817,518
 to 582,613,138
- The total number of Telia Lietuva
 shareholders is 14.3 thousand

Shareholders

as of 31-12-2022

Telia Company AB

Other

88.15%

11.85%

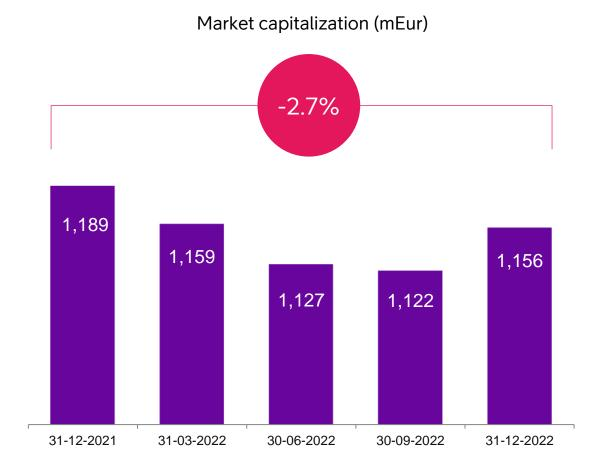
Part of shares and votes



Shares

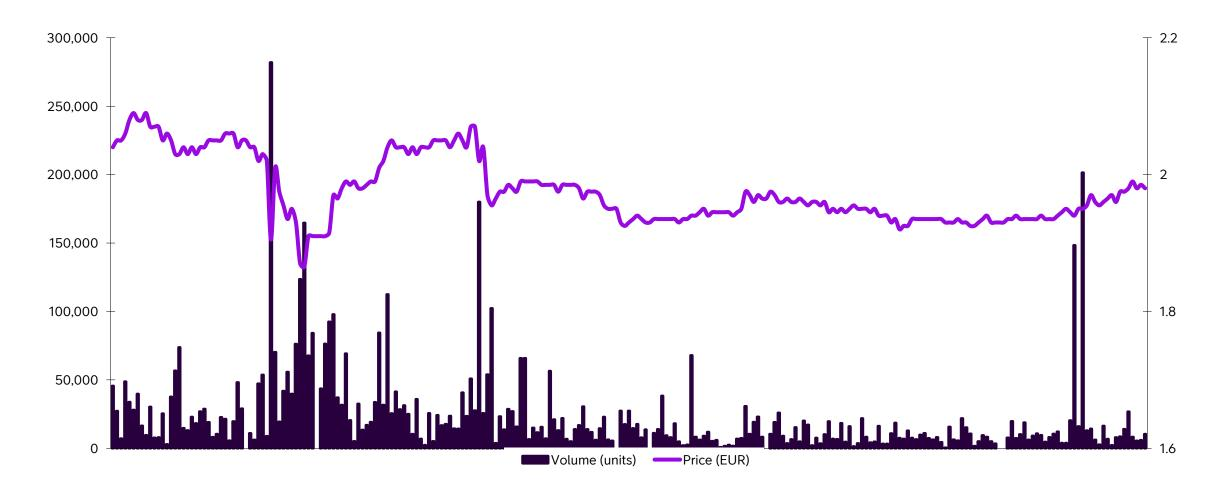
- Since June 2000, the Company's shares are listed on Nasdaq Vilnius stock exchange (ticker: TEL1L)
- Since January 2011, the Company's shares were included into the trading lists of a few German stock exchanges (ticker: ZWS)
- Turnover on Nasdaq Vilnius stock exchange during January-December 2022: 5.9 million of shares or EUR 11.7 million
- Share **price** on Nasdaq Vilnius:

01-01-2022	High	Low	31-12-2022
2.05 €	2.10 €	1.79 €	1.975 €





Trading in the Company's shares on Nasdaq Vilnius stock exchange in 2022





The company's share price and Nasdaq Vilnius indexes comparison



	Opening value	Closing value	Change %
OMX Baltic Benchmark GI	1,568.82	1,384.42	-11.75
OMX Vilnius GI	966.13	947.14	-1.97
TEL1L – Telia Lietuva	2.04	1.975	-2.7

P/E ratio: **20.4** (20.9 a year ago)





Source: Nasdaq Vilnius



Corporate governance



Governing bodies

- The Annual General Meeting of Shareholders was held on 28 April 2022
- The **Board** consist of 6 members elected for the 2-year term. The current term of the Board ends on 27 April 2023
- 3 members of the Board comprise Audit and Remuneration Committees
- Douglas Lubbe, Chair of the Board, has resigned from the Board from 14 October 2022.
- Dovilė Grigienė, an independent member of the Board, has resigned on 15 December 2022
- In October 2022, Claes Nycander was elected as new
 Chair of the Board and Hannu-Matti Mäkinen as new
 Chair of the Remuneration Committee
- UAB Deloitte Lietuva is the Company's audit enterprise for 2021 & 2022
- The Board elects and recalls CEO





Board as on 31 December 2022



Claes Nycander

Chair of the Board, member of the Remuneration committee, represents Telia Company AB



Agneta Wallmark

Member of the Board, Chair of the Audit Committee, represents Telia Company AB



Hannu-Matti Mäkinen

Member of the Board, Chair of the Remuneration Committee, represents Telia Company AB



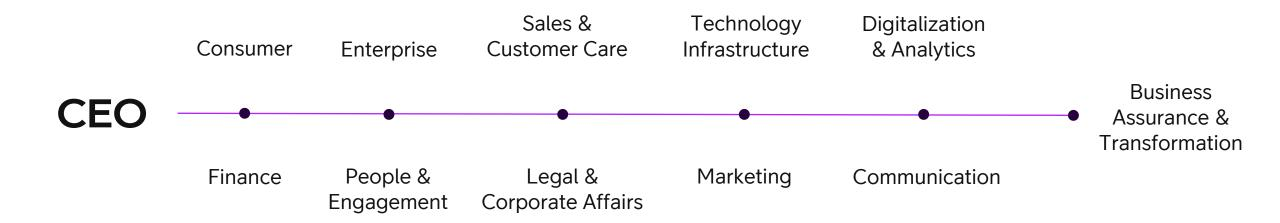
Mindaugas Glodas

Independent member of the Board, Member of the Audit and Remuneration Committees

Members of the Board do not own direct shares of Telia Lietuva



Governing structure of Telia Lietuva valid from 1 July 2022





Management team



Dan Strömberg, CEO



Elina Dapkevičienė, Head of Consumer



Daniel Karpovič, Head of Enterprise



Giedrė Kaminskaitė-Salters, Head of Sales & Customer Care



Andrius Šemeškevičius, Head of Technology



Diana Gold, Head of Digital & Analytics



Daina Večkytė, Head of Finance



Ramūnas Bagdonas, Head of People & Engagement



Daiva Kasperavičienė, Head of Legal & Corporate Affairs



Vaida Jurkonienė, Head of Marketing



Birutė Eimontaitė, Head of Communication



Vytautas Bučinskas, Head of Business Assurance & Transformation





Business sustainability



How we understand sustainability?









Responsible Business

Privacy and security, Freedom of Expression, Health and Safety, etc.





Ambitious environmental goals 2030



Zero CO₂

throughout the value chain



Zero waste

circular economy in Telia's operations



100% action

Team effort



Our achievements in numbers



70%

of all **waste** generated by Telia Lietuva is reused or recycled



100%

of dismantled infrastructure network is reused or sold



16%

of all routers and TV set-top boxes delivered to our customers in 2022 were reused



34%

of Telia Lietuva supply chain emissions are covered by science-based climate targets



30%

of Telia Lietuva existing car fleet will be **replaced with EVs**



Thank you

