LESTO Financial Results for 9 months of 2015

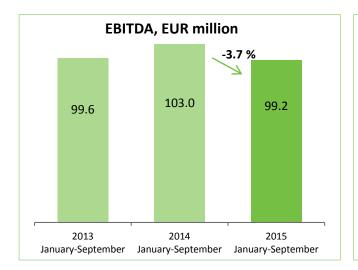
27-11-2015

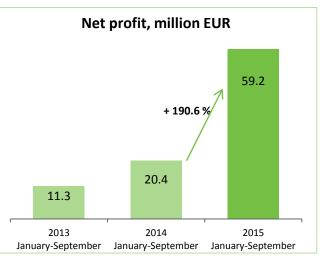


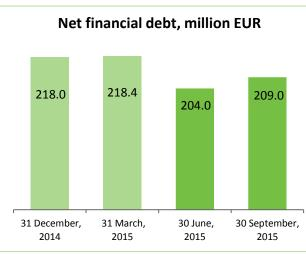
Energija. Pažanga. Patikimumas.

LESTO main financial ratios







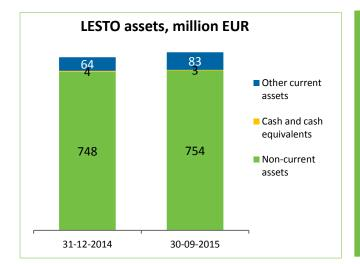


Profitability ratios		2015 January- September
Net profit margin, %	4.25	13.74
Operating profit margin, %	5.30	16.45
EBITDA margin, %	21.51	23.05
ROA*, %	1.90	9.52
ROE**, %	2.93	19.38

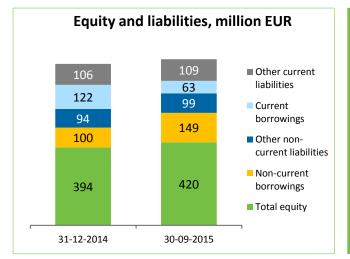
* ROA = net profit (loss) for the reporting period * 4/3 / [(total assets at the beginning of the reporting period + total assets at the end of the reporting period) / 2]; ** Return on equity (ROE) = net profit (loss) for the reporting period * 4/3 / [(equity capital in the beginning of the reporting period + equity capital at the end of the reporting period) / 2].

Assets, equity and liabilities





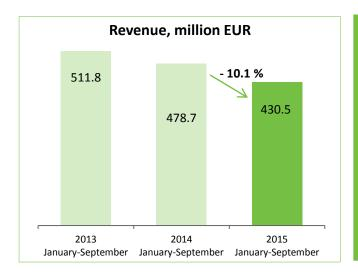
Non-current assets share in total assets was equal to 89.8 %. During the reported period non-current assets shrank by 0.8 %.



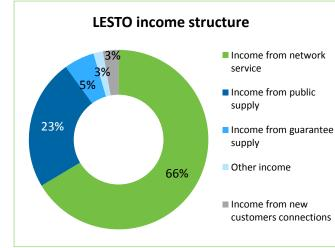
Equity of LESTO was equal to liabilities. Financial debts made up 50.4 % of total liabilities.

Income

lesto



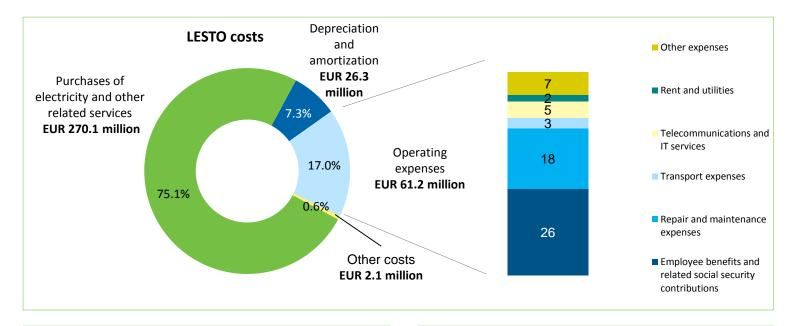
During the 9 months of 2015 LESTO income decreased by EUR 48.2 million (10.1 %), comparing with the same period of 2014, and revenue amounted to EUR 430.5 million.



The main source of LESTO income is income from network service; during the 9 months of 2015 income from network service made up 66 % of total Company's income.

Costs

lesto

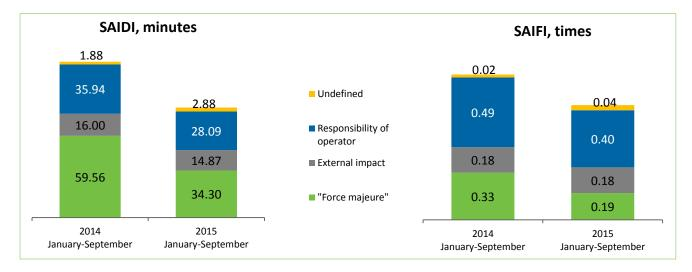


During the 9 months of 2015 electricity purchase and related services costs have decreased by EUR 46.4 million (14.7 %), comparing with the same period of 2014, and amounted to EUR 270.1 million.

During the 9 months of 2015 LESTO operating expenses increased by EUR 1.9 million (3.2 %), comparing with the same period of 2014, and made up EUR 61.2 million.

Performance indicators






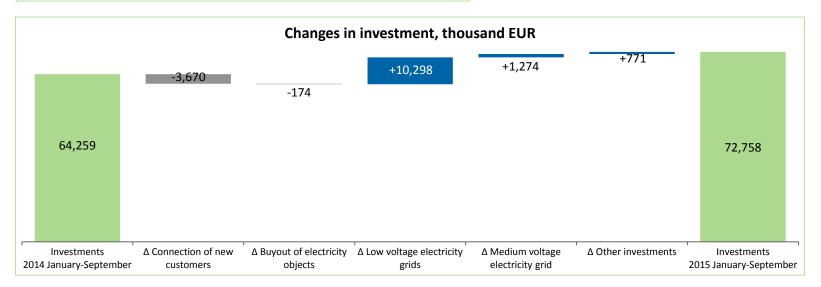
	2014 January-September	2015 January-September
Amount of electricity received to the distribution network, million kWh	6,619	6,693
Technological losses in the distribution network, million kWh	441	408
Technological losses in the distribution network, %	6.1	6.7
Volume of network service, million kWh	6,178	6,286
Amount of electricity sold, million kWh	2,382	2,315

LESTO investments



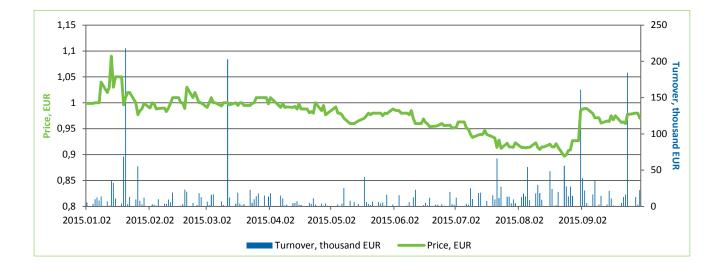


During the 9 months of 2015 LESTO investments rose by EUR 8.5 million (13.2 %), comparing with the same period of 2014, and amounted to EUR 72.8 million. The increase was influenced by the rise in investment in the low voltage electricity grid.



Share price and shareholders





During the 9 months of 2015 LESTO share price decreased by 2.9 %. The weighted average price during the reporting period was EUR 0.964.

On 30-09-2015 the number of LESTO shareholders amounted to 7,134. Main shareholder was "Lietuvos energija", UAB holding 94.39% of shares.

AB LESTO

Company code 302577612 VAT code 100005809812 Aguonų st. 26, Vilnius, 03212 Lithuania Tel. (8 5) 277 7524 Fax (8 5) 277 7514 <u>info@lesto.lt</u> www.lesto.lt



Energija. Pažanga. Patikimumas.