

AB KLAIPĖDOS NAFTA UNAUDITED FINANCIAL RESULTS FOR THE 6 MONTHS OF 2017



CONTENT

- About the Company
- Highlights
- Financial results
- Other information



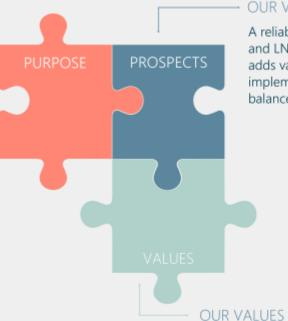
ABOUT THE COMPANY



MISSION, VISION, VALUES

OUR MISSION

Ensure reliable and effective supply of LNG and transhipment of oil products.



OUR VISION

A reliable operator of oil and LNG terminals that adds value through implemented projects and balanced expansion.

Initiative, transparency, professionalism and reliability, social responsibility.



ACTIVITIES OF THE COMPANY



OIL TERMINALS



KLAIPÉDA OIL TERMINAL



SUBAČIUS OIL TERMINAL

LNG TERMINALS



KLAIPĖDA LNG TERMINAL



KLAIPĖDA SMALL-SCALE LNG TERMINAL



HIGHLIGHTS



HIGHLIGHTS OF THE 2ND QUARTER OF 2017

Credit Agreement with the NIB.

The Company has concluded the Credit Agreement with the Nordic Investment Bank (NIB) regarding granting the credit of up to EUR 20,400 thousand euros to finance liquefied natural gas reloading station's and the 1st stage of Klaipėda oil terminal expansion projects.

Increasing Competitiveness.

The Board has approved the decision to sign the agreements with contractors, who will carry out the development works of Klaipėda Oil Terminal Light oil storage tanks Park and build new tanks for oil products.









The Allocation of Liquefied Natural Gas Terminal Capacities.

AB Klaipėdos Nafta has signed agreements with three LNG terminal users, i.e. UAB LITGAS, UAB Lietuvos dujų tiekimas and AB Achema, who have been allocated the part of terminal capacities from the 1st of October, 2017 until the 30th of September, 2018.

Additional Capacities.

The additional 960,000 MWh LNG terminal capacities will be allocated to UAB Lietuvos dujų tiekimas during the period from the 1st of July, 2017 until the 30th of September, 2017.



EVALUATION AND AWARDS

Evaluation

• In the conference of transport sector "Business Management 2017", which was organized by "Verslo žinios", AB Klaipėdos nafta was awarded as the Leader of Transport Sector.

Awards

• The Blue Baltics project, which is coordinated by AB Klaipėdos nafta, builds on the LNG value chain in the Baltic Sea and encourages the use of clean fuel. The project, which unites 4 countries (Lithuania, Sweden, Estonia ir Germany), has been evaluated for its positive environmental impact. The Blue Baltics project in the Baltic Sea Forum Awards (Berlin) became a leader in the category of "Infrastructure".





FINANCIAL RESULTS

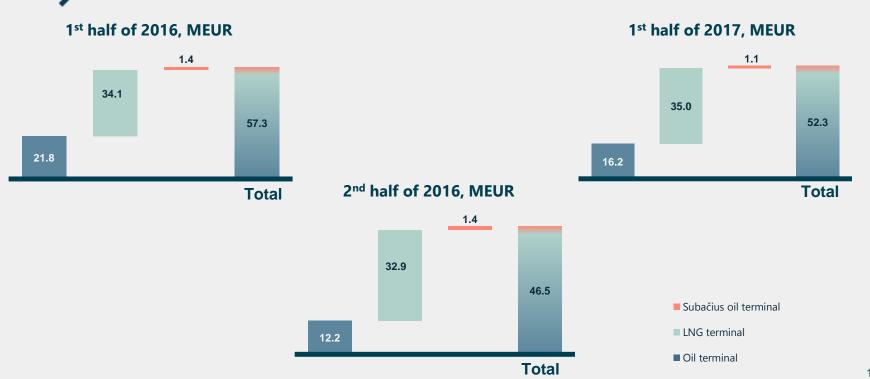


REVENUE, EBITDA, NET PROFIT (UNAUDITED)





STRUCTURE OF SALES REVENUE BASED ON OPERATING SEGMENTS (UNAUDITED)





STRUCTURE OF EBITDA BASED ON OPERATING SEGMENTS (UNAUDITED)

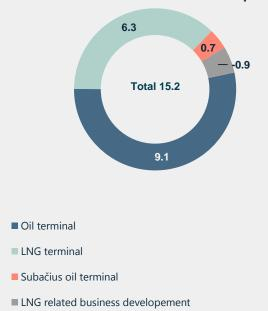
EBITDA for the 1st half of 2016, MEUR



EBITDA for the 2nd half of 2016, MEUR



EBITDA for the 1st half of 2017, MEUR

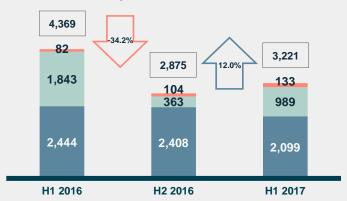






KLAIPĖDA OIL TERMINAL RESULTS FOR THE 6 MONTHS OF 2017

Transhipment, thousand tons



- Export (Orlen Lietuva, AB)
- Transit (Russia, Byelorussia oil products)
- Others

MEUR	H1 2016	H2 2016	H1 2017	
Revenue	21.8	12.2	16.2	
Net profit	8.7	1.3	5.0	
EBITDA	12.8	4.7	9.1	

BUSINESS FACTORS:

During the 1st half of 2017 it was reloaded 12.0 per cent more oil products compared to the 2nd half of 2016.

Comparing the 1st half of 2016 and the same period of 2017 the transhipment reduced by 26.3 per cent. It depends on:

• the reduce in transit cargos from Belorussia refineries in connection with reduction of crude oil supply into these refineries.

During the 1st half of 2017 the transhipment into road tankers increased even in 52 per cent. The increase was caused by the modernization of the Company's oil terminal light oil product tanks park.





SUBAČIUS OIL TERMINAL RESULTS FOR THE 6 MONTHS OF 2017

Average storage volume, thousand tons



MEUR	H1 2016	H2 2016	H1 2017
Revenue	1.4	1.4	1.1
Net profit	0.6	0.2	0.2
EBITDA	1.1	0.7	0.7

BUSINESS FACTORS:

The storage quantities of oil products has reduced in the 1st half of 2017 that accordingly has affected sales revenues.

Transhipment in Subačius oil terminal amounted to 41 thousand tons in the 1st half of 2017 (1st half of 2016 – 56 thousand tons).





LNG TERMINAL RESULTS FOR THE 6 MONTHS OF 2017

Re-gasification and reloading, thousand MWh



*In preliminary calculations the LNG profit is estimated to EUR 3.2 million. The additionally received amount of revenue (or lack of income) will be dedicated for compensation of the LNG terminal necessarily expenses for the coming financial periods.

MEUR	H1 2016	H2 2016	H1 2017
Revenue	34.1	32.9	35.0
Net profit*	2.6	0.8	3.0
EBITDA	5.8	3.9	6.3

BUSINESS FACTORS:

During the 1st half of 2017 six LNG carriers have been accepted, which have delivered 269.8 thousand tons of LNG.

In 2017 LNG reloading service from FSRU was held for the first time. Two LNG small carriers have been accepted, which reloaded 11 thousand tons of LNG.

ASPECTS OF REGULATION:

The activity of LNG terminal is regulated and has the set price cap. The revenue and profit of LNG activity does not depend on re-gasification, therefore, there are differences between financial and regulated profit and revenue.



INVESTMENTS OF THE COMPANY, EUR MILLION





THE BIGGEST INVESTMENTS TO PROJECTS IN THE 1ST HALF OF 2017, EUR MILLION



LNG reloading station – MEUR 4.0



Expansion of LFO* park – MEUR 2.4

Construction of fuel oil with water tanks – MEUR 1.5



* LFO – Light Oil Products

FINANCIAL FIGURES (UNAUDITED)

H1 2016	H2 2016	H1 2017	Change, %, H1 of 2017 to H1 of 2016	Change, %, H1 of 2017 to H2 of 2016
57.3	46.5	52.3	-8.7%	12.6%
15.3	5.5	11.1	-27.7%	101.8%
19.5	9.0	15.2	-21.9%	69.6%
12.8	2.3	8.3	-35.6%	250.2%
11.7	2.1	7.4	-37.0%	256.7%
26.7%	11.8%	21.1%		
34.0%	19.3%	29.1%		
20.4%	4.5%	14.1%		
12.5%	7.2%	5.0%		
10.0%	5.7%	3.9%		
0.031	0.005	0.019		
380,606,184	380,606,184	380,606,184	-	-
	2016 57.3 15.3 19.5 12.8 11.7 26.7% 34.0% 20.4% 12.5% 10.0% 0.031	2016 2016 57.3 46.5 15.3 5.5 19.5 9.0 12.8 2.3 11.7 2.1 26.7% 11.8% 34.0% 19.3% 20.4% 4.5% 12.5% 7.2% 10.0% 5.7% 0.031 0.005	2016 2016 2017 57.3 46.5 52.3 15.3 5.5 11.1 19.5 9.0 15.2 12.8 2.3 8.3 11.7 2.1 7.4 26.7% 11.8% 21.1% 34.0% 19.3% 29.1% 20.4% 4.5% 14.1% 12.5% 7.2% 5.0% 10.0% 5.7% 3.9% 0.031 0.005 0.019	2016 2016 2017 H1 of 2017 to H1 of 2016 57.3 46.5 52.3 -8.7% 15.3 5.5 11.1 -27.7% 19.5 9.0 15.2 -21.9% 12.8 2.3 8.3 -35.6% 11.7 2.1 7.4 -37.0% 26.7% 11.8% 21.1% 34.0% 19.3% 29.1% 20.4% 4.5% 14.1% 12.5% 7.2% 5.0% 10.0% 5.7% 3.9% 0.031 0.005 0.019

^{*} The return on equity (ROE) and return on assets (ROA) were calculated by dividing the net profit (losses) of the last twelve months by the average of equity or asset values at the beginning and the end of the reference year.

N_{KN}

BALANCE SHEET (UNAUDITED)

Assets, MEUR



Equity and liabilities, MEUR





OTHER INFORMATION



SHAREHOLDERS AND SHARES

Since 2003 the shares of the Company are listed on NASDAQ OMX Vilnius stock exchange:

➤ ISIN code – LT0000111650

➤ Abbreviation – KNF1L

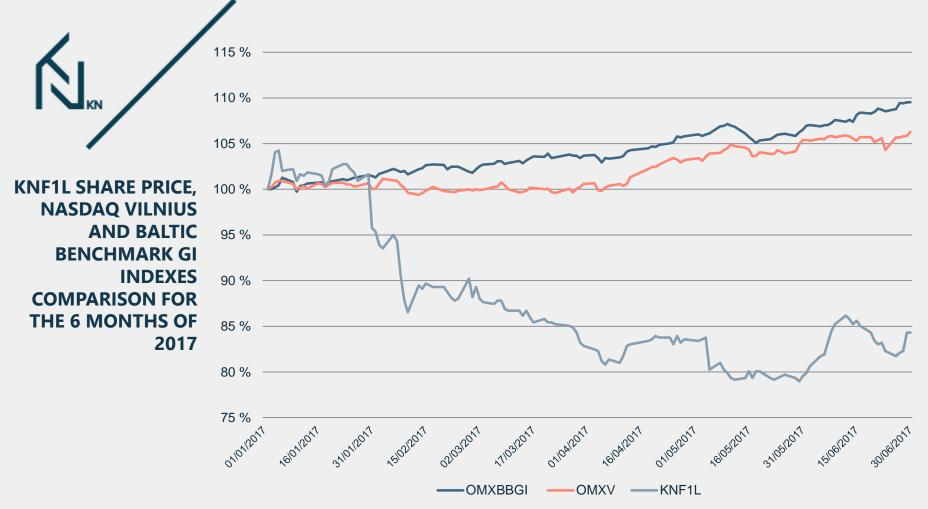
As of 30^{th} June 2017, all the shares of the Company were owned by 2,110 shareholders (as at 31^{st} December 2016 – 1,993).

Shareholder's name (company's name, address, company code of registration)	30 th of Jun	e 2017	31st of Decem	31st of December 2016	
	Number owned shares (unit)	Part of authorized capital (%)	Number owned shares (unit)	Part of authorized capital (%)	
The Republic of Lithuania, represented by the Ministry of Energy of the Republic of Lithuania	275,241,290	72.32	275,241,290	72.32	
Concern AB Achemos grupe	38,975,150	10.24	38,975,150	10.24	
Other (each owning less than 5%)	66,389,744	17.44	66,389,744	17.44	
Total	380,606,184	100.00	380,606,184	100.00	



TRADING IN KNF1L SHARES ON NASDAQ VILNIUS STOCK EXCHANGE FOR THE 6 MONTHS OF 2017









MANAGEMENT OF THE COMPANY

New organizational structure was approved on the 13^{th} of June, 2017.



Mindaugas Jusius Chief Executive Officer (CEO)



Marius Pulkauninkas Chief Financial Officer (CFO)



Genadijus Andrejevas Technical Director



Darius ŠilenskisOil Products Business Director



Rytis ValūnasLegal Service and Administration
Director



Tadas MatulionisLNG Business Director



THANK YOU

AB Klaipėdos nafta

Registered address - Burių str. 19, LT-91003; Klaipėda Lithuania

Tel. +370 46 391772

Fax +370 46 311399

www.kn.lt